# BYRNE

# EW2X

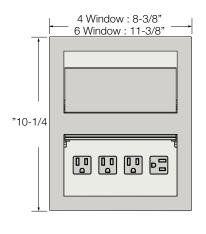
**OVERVIEW** 

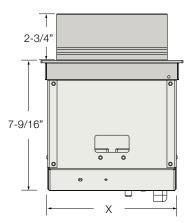
Smartly designed with generous proportions below the worksurface, Ellora Well already takes on the largest adapters out there—including those Mac power bricks—so tech can charge fast and out of sight. It just doesn't get any more powerful than that...unless you double it. Meet Double Ellora Well, EW2X for short. With EW2X, you'll find the same deep well design, and the same wide range of power and USB options to accommodate any team—but with easy access from both sides, for more space to plug in. It's the perfect choice for media sharing tables. And it's all still tucked under a seamless, soft-closing lid to deliver a modern, streamlined appearance.

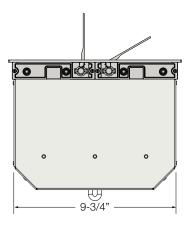


# **SPECIFICATIONS**

\* Images depict an 8 Window Double Ellora Well with 4 power on each side







### CODES

#### **NEW YORK**

The Corded Double Ellora Well can be used in New York City as per the New York City Electrical Code.

# **CHICAGO**

The Corded Double Ellora Well can be used on Listed freestanding furnishings in Chicago. Limitations apply. The Hardwired Ellora Well must be used on all other furnishings in Chicago.

# POWER ENTRY OPTIONS

#### **UL LISTED**

Corded
Hardwired
4-Trac Interconnect
8-Trac Interconnect

## **UL RECOGNIZED**

Interlink IQ 2.0 Interlink

#### **ETL LISTED**

Interlink IQ 2.0 Interlink

# **CUT OUT DIMENSIONS**

Windows Per Side	Length	Width (X)
4 Windows (8 Window total)	9-3/4"	7-7/8"
6 Windows (12 Window total)	9-3/4"	10-7/8"

# Min Surface Depth

3/8"

V0622 Page 1 of 2

# CONFIGURATIONS SIZE

# INTEGRATED TECHNOLOGIES

Double Ellora Well offers 4 or 6 windows on each side, for a total of 8 or 12 windows respectively. Non-Powered integrated technologies can only be placed in the blank spaces below, along with powered technologies and power simplexes.





The power simplexes must be grouped together and installed at the right end of this product. Technologies requiring power must immediately follow.



#### **NON-POWERED**

Retrofit Belay, Cat6, Cat6A, HDMI, VGA, Mini DisplayPort, Stereo Jack, Passive USB-A, and Passive USB-C

NOTE: Factory install only for Mini DisplayPort



#### **POWERED**

USB-A+C, Dual USB, USB-4C, Dual C+A

NOTE: Powered technologies do not transfer data



#### **POWER SIMPLEX**

Tamper Resistant & Hospital Grade Available

# **FINISHES**

Double Ellora Well is offered in 4 on-trend powder coated colors: Matte Black, Matte White, Matte Storm, and Matte Fog. The power and data options are molded plastic in the same colors. The inside faceplate is matte white unless the unit is black, in which case the inside faceplate is also black. Custom options for finishes are also available.

#### **HOUSING AND GROMMET**

Matte Black Powder Coated

Matte Storm Powder Coated

Matte White Powder Coated

Matte Fog Powder Coated

#### **INSIDE FACEPLATE & BODY**

Matte Black Powder Coated

Matte White Powder Coated

# PLASTIC SIMPLEXES, WINDOW FRAMES AND END CAPS

Black

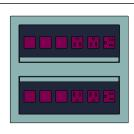
Molded Plastic

Storm Molded Plastic

White Molded Plastic Fog

Molded Plastic

## FINISH AREAS



Anodized Aluminum Housing and Grommet



Simplex, Window Frames, and End Cap