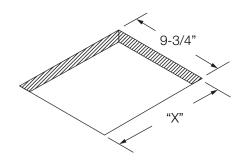
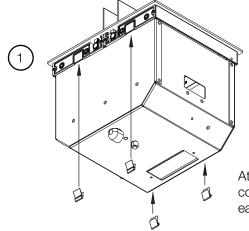
BYRNE

INSTALLATION INSTRUCTIONS FOR DOUBLE ELLORA WELL®

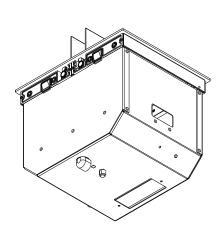
Install data jacks as described in the installation instructions provided with data adapters, BE03655

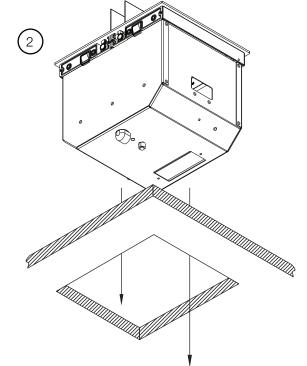
Double Ellora Well		"X" Dim.
BE06031-2X	4 Windows	7-7/8"
BE06031-2X	6 Windows	10-7/8"

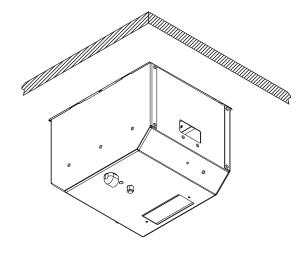




Attach 2 clips at the connect points along each side of the unit.







Note: In a conduit application, conduit should be supported according to local code.